



NPP12N2D

NPP20N3R NPP20N3E

SPECIFICATIONS PEDESTRIAN POWER PALLET TRUCKS 24V, 1.2 - 2.0 TONNES



IDEAL FOR EFFICIENT LOADING, UNLOADING AND SHUTTLE APPLICATIONS

TAKING MOST OF THE LEGWORK OUT OF PEDESTRIAN PALLET HANDLING, THE NPP RANGE IS IDEAL FOR BOTH HORIZONTAL MOVEMENTS AND VEHICLE LOADING/UNLOADING. ITS INDUSTRY-LEADING PERFORMANCE INSPIRES CONFIDENCE AND BOOSTS PRODUCTIVITY IN ANY APPLICATION.





The NPP16N3 is an ideal all-round machine for light handling applications and is small enough to be used on a mezzanine floor or transported in the back of a goods vehicle. The NPP18N3 and NPP20N3 add greater capacity for heavier loads and more intensive work. The NPP12N2D pedestrian double pallet handler boosts productivity by carrying two pallets simultaneously (one above the other). It is ideal for loading and unloading on dock levellers, picking and refilling, and transporting loads over short distances in warehouses, supermarkets

and production areas.



The NPP20N3R is equipped with a foldable platform for occasional use when driving over longer distances. The spacious platform of the NPP20N3R, with suspension for a comfortable ride, is easy to get on and off, and also offers good ground clearance.



The NPP20N3E is equipped with lifting forks (730 mm height) that offer an ergonomic position for loading and unloading items with minimal physical strain.

LOWER COST OF OWNERSHIP

- Sturdy chassis construction and endurance-tested forks provide enhanced robustness and durability even in the toughest conditions.
- Sealed chassis and waterproof electrics resist moisture, dirt and corrosion - increasing uptime, cutting maintenance costs and prolonging truck life.
- Easy access to critical truck components allows faster fault diagnosis and speedier maintenance, reducing downtime still further.
- Integrated drive and lift system features fewer components than previous models, reducing scope for breakdown.
- Closed battery compartment with steel cover protects battery against impacts, postponing costly battery replacement.
- Standard battery sizes allow interchangeability with other brands.

UNMATCHED PRODUCTIVITY

- Standard LCD display* offers clear information on truck and battery condition.
- Ergonomic tiller arm helps keep operators fresh with comfortable controls.
- Increased maximum lift height suits even steep ramps and loading docks, making this an ideal truck for both horizontal pallet movements and vehicle loading/unloading.
- Advanced AC programmable controller lets users prioritise between faster performance and smoother handling, ensuring the most appropriate settings for the job.
- Rounded fork tips make for accurate and effortless pallet entry, speeding up handling cycles and preventing pallet or load damage.
- The NPP20N3R, with a maximum speed of 6 km/h, is equipped with a foldable platform for occasional use when driving over longer distances.
- The double pallet handler, NPP12N2D, can carry two pallets simultaneously (one above the other) for higher productivity with no need for wider passage space.

SAFETY AND ERGONOMICS

- Latest tiller arm design permits comfortable operating position with optimum hand protection.
- Super-quiet oil-filled transmission helps keep noise levels low.
- Optional large lift and lower levers allow easy, one-handed control, even with gloves.
- Linked suspension castor wheels ensure highest possible truck stability.
- The spacious platform of the NPP20N3R, with suspension for a comfortable ride, is easy to get on and off, and also offers good ground clearance.
- The NPP20N3E is equipped with lifting forks (730 mm height) that offer an ergonomic position for loading and unloading items with minimal physical strain.
- Patented 4-point Friction Force suspension on NPP12N2D double pallet handler ensures constant drive wheel pressure on uneven surfaces, for greater stability, traction and control of steering.
- Offset tiller arm on NPP12N2D double pallet handler allows operator to walk alongside and improves visibility.
- NPP12N2D has speed regulated lifting and a proportional valve for lowering in order to provide smooth and safe handling.

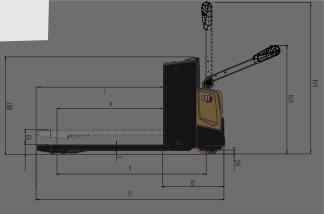
*Excluding the NPP12N2D.

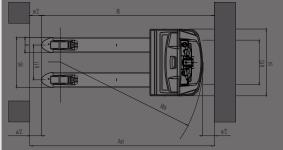


STANDARD EQUIPMENT AND OPTIONS

	NPP12N2D	NPP16N3	NPP18N3	NPP20N3	NPP20N3R	NPP20N3E
GENERAL						
Micro-computer incl. hour meter and battery indicator with cut out	•	•	•	•	•	•
PIN code login 99 codes	0	-	-	-	-	-
PIN code login 4 codes	-	0	0	0	0	0
Offset tiller arm	•	-	-	-	-	-
Chill store design, down to -10°C, with rust-protected axles	•	-	-	-	-	-
Speed regulated lifting and proportional valve for lowering, controlled by rocker switch on tiller head	•	-	-	-	-	-
Electric on/off valve for lifting and lowering, controlled by rocker switch on tiller head	-	•	•	•	•	•
Polyurethane drive wheel or rubber		-	-	-	-	-
Initial lift	•	-	-	-	-	-
Single or tandem load wheels Polyurethane	•	•	•	•	•	•
Li-ion batteries	0	0	0	0	0	0
ENVIRONMENT						
Cold store design, 0°C to -35°C (NPP12N2D, 0°C to -30°C)	0	0	0	0	0	0
Hot operating condition modification, >30C°	-	0	0	0	0	0
DRIVE AND LIFT CONTROLS						
Tiller up drive	0	•	•	•	•	•
WHEEL OPTIONS						
Polyurethane traction and load wheels			•			
Power friction traction wheel	0	0	0	0	0	0
Tandem Polyurethane load wheels	•	0	•	•	•	•
Single Polyurethane load wheels	•	0	•	•	•	•
Non-marking drive wheel	0	_	-	_	-	_
Anti-static drive wheel	0	-	-	-	-	-
OTHER OPTIONS						
Rubber foot protection	0	_	-	_	-	_
Diselectric band	0	-	-	-	-	-
Key switch	•	•	•	•	•	•
Capacity 2000kg on straddles	0	_	-	-	-	-
Piezo buzzer instead of standard horn	0	_	-	-	-	-
Load backrest	0	0	0	0	0	0
Pallet entry and exit rollers	-	0	0	0	0	0
Special RAL colour	0	0	0	0	0	0
Inbuilt charger 30A	0	0	0	0	0	0
Sideways battery change, 250Ah and 375Ah battery only	-	-	0	0	0	-
Battery changing device	-	-	0	0	0	-
Accessory rack	-	0	0	0	0	0
Working light	-	0	0	0	0	0
Multi function display	0	-	-	-	-	-
Battery creep	0	-	-	-	-	-
Battery level audible warning	0	-	-	-	-	-
Service alarm	0	-	-	-	-	-
Automatic log off	0	_	-	-	-	-
Revert to low speed at log off	0	-	-	-	-	-
······································						

Chara	racteristics					
.1 Manu	ufacturer			Cat Lift Trucks	Cat Lift Trucks	Cat Lift Trucks
2 Manu	ufacturer's model designation			NPP16N3	NPP18N3	NPP20N3
3 Powe	er source			Battery	Battery	Battery
.4 Opera	ator type			Pedestrian	Pedestrian	Pedestrian
	capacity	Q	(kg)	1600	1800	2000
	centre distance	С	(mm)	600	600	600
	wheel axle to fork face (forks lowered)	x	(mm)	960	960	960
	elbase	v	(mm)	1360	1425	1425
0 Weig				1000	1120	1120
	: weight without load, with maximum battery weight		kg	430	500	500
	loadings with nominal load & maximum battery weight, drive / load side		kg	745 / 1290	805 / 1495	840 / 1660
	loadings without load & with maximum battery weight, drive / load side		kg	340 / 90	380 / 120	380 / 120
	els, Drive Train		Ng	3407 30	3007 120	3007 120
	i: PT = Power Thane, Vul = Vulkollan, P = Polyurethane, N = Nylon, R = Rubber drive / load side			Vul / Vul	Vul / Vul	Vul / Vul
	dimensions, drive side		(mm)	230 x 70	230 x 70	230 x 70
			(mm)	230 X 70 85 x 90	85 x 75	85 x 75
	dimensions, load side		(mm)			
	pr wheel dimensions (diameter x width)		(mm)	100 x 40	100 x 40	100 x 40
	ber of wheels, load / drive side (x = driven)	L40	(2 + 1x / 2	2 + 1 x / 4	2 + 1 x / 4
	width (centre of tyres), drive side	b10	(mm)	480	480	480
	width (centre of tyres), load side	b11	(mm)	375	375	375
-	ensions	64	(1999)			
.2a Heigh		h1	(mm)			
.3 Free l		h2	(mm)			
.4 Lift he		h3	(mm)	135	135	135
.5 Heigh	ht with mast extended	h4	(mm)			
.6 Initial	l lift	h5	(mm)	-	-	-
.8 Seat of	or stand height	h7	(mm)		-	-
.9 Heigh	ht of tiller arm / steering console (min/max)	h14	(mm)	865 / 1420	865 / 1420	865 / 1420
.15 Fork h	height, fully lowered	h13	(mm)	85	85	85
.19 Overa	all length	1	(mm)	1650	1710	1710
.20 Lengt	th to fork face	12	(mm)	500	560	560
.21 Overa	all width	b1/b2	(mm)	720	720	720
.22 Fork d	dimensions (thickness, width, length)	s/e/l	(mm)	55 / 165 / 1150	55 / 165 / 1150	55 / 165 / 1150
	ide width over forks (minimum / maximum)	b5	(mm)	540	540	540
	nd clearance at centre of wheelbase, (forks lowered)	m2	(mm)	30	30	30
	ring aisle width (Ast) with 1000 x 1200 mm pallets, load crosswise, platform up/down	Ast	(mm)	2339	2475	2472
	ing aisle width (Ast) with 800 x 1200 mm pallets, load lengthwise	Ast	(mm)			
	ring aisle width (Ast3) with 800 x 1200 mm pallets, load lengthwise	Ast3	(mm)			
	ring aisle width (Ast) with 800 x 1200 mm pallets, load lengthwise, platform up/down	Ast	(mm)	2176	2281	2281
	ng radius	Wa	(mm)	1510	1551	1551
	ormance	TTU .	(11111)	1510	1331	1551
	el speed, with / without load		km / h	6.0 / 6.0	6.0 / 6.0	6.0 / 6.0
	g speed, with / without load		m/s	0.035 / 0.045	0.030 / 0.035	0.07 0.0
			m/s	0.035 / 0.045	0.030 / 0.035	0.04 / 0.05
	ring speed, with / without load		m7s %			
	eability, with / without load			10.0 / 20.0	10.0 / 20.0	10.0 / 20.0
	leration time (10 metres) with / without load		S		E 1	F 1 - 1 - 1
	ce brakes (mechanical / hydraulic / electric / pneumatic)			Electric	Electric	Electric
	tric motors		kW	4.0	10	10
	motor capacity (60 min. short duty)			1.0	1.0	1.0
	notor output at 15% duty factor		kW	0.8	0.8	1.2
	ary to DIN					
	ry voltage/capacity at 5-hour discharge		V / Ah	24 / 150	24 / 250	24 / 250 - 375 ¹⁾
	ery weight		kg	150	210	210
6a Energ	gy consumption according to EN16796	k	Wh/h	0.23	0.26	0.26
.0 Misc	cellaneous					
.1 Type o	of drive control			Stepless	Stepless	Stepless
0.7 Level	of noise at the ear level of the driver according to EN 12 053:2001 and EN ISO 4871 in work LpAZ		dB (A)			
	of noise at the ear level of the driver according to EN 12 053:2001 and EN ISO 4871, drive/lift/idle LpAZ		dB (A)	62 / 69 / 0	62 / 69 / 0	65 / 67 / 0
	le-body vibration (EN 13 059:2002)					-
	l-arm vibration (EN 13 059:2002)			< 2.5	< 2.5	< 2.5



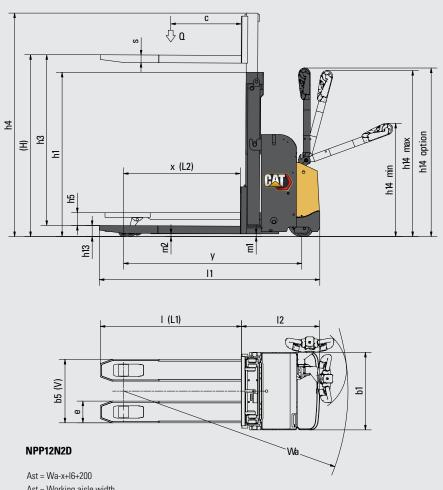


NPP16/18/20N3

Ast = Wa-x+16+200 Ast = Working aisle width Wa = Turning radius a = Safety clearance (200 mm) 16 = Pallet length

1) With 375Ah battery the I2 dimension increases 72mm

	Characteristics			
1.1	Manufacturer			Cat Lift Trucks
1.2	Manufacturer's model designation			NPP12N2D
1.3	Power source			Battery
1.4	Operator type			Pedestrian
1.5	Load capacity	Q	(kg)	1250
1.6	Load centre distance	С	(mm)	600
1.8	Load wheel axle to fork face (forks lowered)	x	(mm)	990
1.9	Wheelbase	y	(mm)	1510
2.0	Weight	,	. ,	1010
2.1b	Truck weight without load, with maximum battery weight		kg	800
2.2	Axle loadings with nominal load & maximum battery weight, drive / load side		kg	990 / 1410
2.3	Axle loadings without load & with maximum battery weight, drive / load side		kg	590 / 210
3.0	Wheels, Drive Train			
3.1	Tyres: PT = Power Thane, Vul = Vulkollan, P = Polyurethane, N = Nylon, R = Rubber drive / load side			Vul / Vul
3.2	Tyre dimensions, drive side		(mm)	230 x 70
3.3	Tyre dimensions, load side		(mm)	85 x 99
3.4	Castor wheel dimensions (diameter x width)		(mm)	140 x 60
3.5	Number of wheels, load / drive side (x = driven)			1 x + 1 /4
3.6	Track width (centre of tyres), drive side	b10	(mm)	382
3.7	Track width (centre of tyres), load side	b11	(mm)	355
4.0	Dimensions			
4.2a	Height with mast lowered	h1	(mm)	1400 / 1550
4.3	Free lift	h2	(mm)	
4.4	Lift height	h3	(mm)	1700 / 2000
4.5	Height with mast extended	h4	(mm)	2145 / 2445
4.6	Initial lift	h5	(mm)	120
4.8	Seat or stand height	h7	(mm)	120
4.9	Height of tiller arm / steering console (min/max)	h14	(mm)	913 / 1368
4.15	Fork height, fully lowered	h13	(mm)	90
4.19	Overall length	1	(mm)	1864
4.20	Length to fork face	12	(mm)	664
4.21	Overall width	b1/b2	(mm)	660
4.22	Fork dimensions (thickness, width, length)	s/e/l	(mm)	65 / 185 / 1200
4.25	Outside width over forks (minimum / maximum)	b5	(mm)	540
4.32	Ground clearance at centre of wheelbase, (forks lowered)	m2	(mm)	25
4.33c	Working aisle width (Ast) with 1000 x 1200 mm pallets, load crosswise, platform up/down	Ast	(mm)	NA
4.34a	Working alse width (Ast) with 1000 x 1200 mm pallets, load closswise, platent aproxim	Ast	(mm)	2532
4.34b	Working alse width (Ast3) with 800 x 1200 mm pallets, load lengthwise	Ast3	(mm)	2332
4.340	Working alse width (Ast) with 800 x 1200 mm pallets, load lengthwise Working alse width (Ast) with 800 x 1200 mm pallets, load lengthwise, platform up/down	Ast	(mm)	2230
4.340	Turning radius	Wa	(mm)	1880
4.55 5.0	Performance	Wa	(mm)	1000
5.1	Travel speed, with / without load		km / h	5.6 /6
5.2	Lifting speed, with / without load		m/s	0.10 / 0.20
5.3	Lowering speed, with / without load		m/s	0.12 / 0.12
5.7	Gradeability, with / without load		%	6 / 19
5.9	Acceleration time (10 metres) with / without load		,o S	7.94 / 6.76
5.10	Service brakes (mechanical / hydraulic / electric / pneumatic)		5	Electric
6.0	Electric motors			LICCUIC
6.1	Drive motor capacity (60 min. short duty)		kW	1.3
6.2	Lift motor output at 15% duty factor		kW	2.35
6.3	Battery to DIN			2.33 no
6.4	Battery voltage/capacity at 5-hour discharge		V / Ah	24 / 150 - 230
0.4 6.5	Battery weight		kg	140 - 215
8.0	Miscellaneous		мy	140 - 213
8.1	Type of drive control			Stepless
10.7	Level of noise at the ear level of the driver according to EN 12 053:2001 and EN ISO 4871 in work LpAZ		dB (A)	74.6 +/- 0.7
	Level of noise at the ear level of the driver according to EN 12 053:2001 and EN ISO 4871 in work EPA2 Level of noise at the ear level of the driver according to EN 12 053:2001 and EN ISO 4871, drive/lift/idle LpA2		dB (A)	74.0 +7 * 0.7
	Whole-body vibration (EN 13 059:2002)		30 (M)	
	Hand-arm vibration (EN 13 059:2002)			
10.7.3				- L



Ast = Working aisle width Wa = Turning radius a = Safety clearance (200 mm) I6 = Pallet length

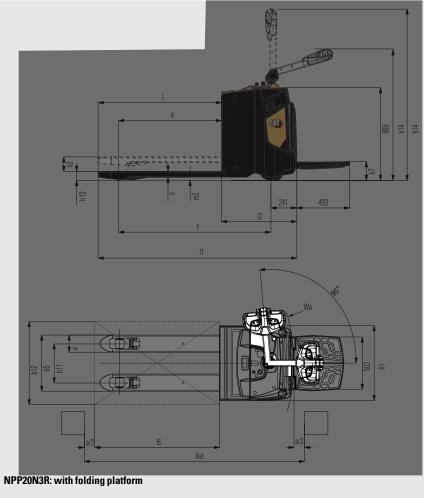
Mast Performance and Capacity

- h1 Height with mast lowered
- h2 Standard free lift
- h3 Lift height
- h4 Height with mast raised
- h5 Full free lift
- Q Lifting capacity, rated load
- c Load centre (distance)

	NPP12N2D				
Mast Type	h3+h13	h1*	h2+h13		
	mm	mm	mm		
Duplex Without Free Lift	1790	1400	NA		
(DS)	2090	1550	NA		

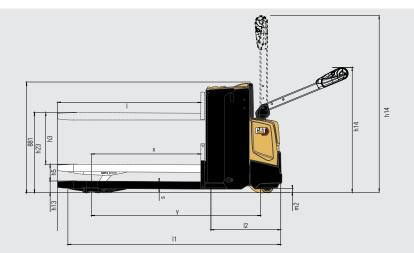
* h1 closed mast height includes polycarbonate finger protection. Mast height excl. Finger protection is 1343mm / 1493mm

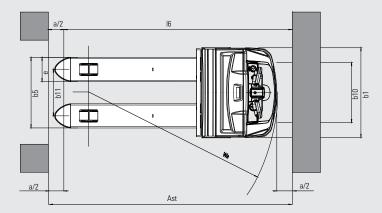
	Characteristics			
1.1	Manufacturer			Cat Lift Trucks
1.2	Manufacturer's model designation			NPP20N3R
1.3	Power source			Battery
1.4	Operator type			Pedestrian / Stand-on
1.5	Load capacity	Q	(kg)	2000
1.6	Load centre distance	С	(mm)	600
1.8	Load wheel axle to fork face (forks lowered)	х	(mm)	960
1.9	Wheelbase	у	(mm)	1420
2.0	Weight			
2.1b	Truck weight without load, with maximum battery weight		kg	640
2.2	Axle loadings with nominal load & maximum battery weight, drive / load side		kg	950 / 1710
2.3	Axle loadings without load & with maximum battery weight, drive / load side		kg	505 / 135
3.0	Wheels, Drive Train			
3.1	Tyres: PT = Power Thane, Vul = Vulkollan, P = Polyurethane, N = Nylon, R = Rubber drive / load side			Vul / Vul
3.2	Tyre dimensions, drive side		(mm)	230 x 70
3.3	Tyre dimensions, load side		(mm)	85 x 75
3.4	Castor wheel dimensions (diameter x width)		(mm)	125 x 55
3.5	Number of wheels, load / drive side (x = driven)			2 + 1 x / 4
3.6	Track width (centre of tyres), drive side	b10	(mm)	480
3.7	Track width (centre of tyres), load side	b11	(mm)	375
4.0	Dimensions			
4.4	Lift height	h3	(mm)	135
4.6	Initial lift	h5	(mm)	
4.8	Seat or stand height	h7	(mm)	
4.9	Height of tiller arm / steering console (min/max)	h14	(mm)	1155 / 1550
4.15	Fork height, fully lowered	h13	(mm)	85
4.19	Overall length	1	(mm)	1850 / 2345
4.20	Length to fork face	12	(mm)	700 / 1195
4.21	Overall width	b1/b2	(mm)	720
4.22	Fork dimensions (thickness, width, length)	s/e/l	(mm)	50 / 165 / 1150
4.25	Outside width over forks (minimum / maximum)	b5	(mm)	540
4.32	Ground clearance at centre of wheelbase, (forks lowered)	m2	(mm)	30
4.33c	Working aisle width (Ast) with 1000 x 1200 mm pallets, load crosswise, platform up/down	Ast	(mm)	2504 / 2984
4.34c	Working aisle width (Ast) with 800 x 1200 mm pallets, load lengthwise, platform up/down	Ast	(mm)	2416 / 2896
4.35	Turning radius	Wa	(mm)	1680 / 2160
5.0	Performance			
5.1	Travel speed, with / without load		km / h	6.0 / 6.0
5.2	Lifting speed, with / without load		m/s	0.04 / 0.04
5.3	Lowering speed, with / without load		m/s	0.05 / 0.06
5.7	Gradeability, with / without load		%	9.0 / 20.0
5.10	Service brakes (mechanical / hydraulic / electric / pneumatic)			Electric
6.0	Electric motors			
6.1	Drive motor capacity (60 min. short duty)		kW	1.0
6.2	Lift motor output at 15% duty factor		kW	1.2
6.4	Battery voltage/capacity at 5-hour discharge		V / Ah	24 / 250 - 375 1)
6.5	Battery weight		kg	212-294
8.0	Miscellaneous			
8.1	Type of drive control		10 (4)	Stepless
10.7	Level of noise at the ear level of the driver according to EN 12 053:2001 and EN ISO 4871 in work LpAZ		dB (A)	60
	Level of noise at the ear level of the driver according to EN 12 053:2001 and EN ISO 4871, drive/lift/idle LpAZ		dB (A)	63/65
	Whole-body vibration (EN 13 059:2002)			0.9
10.7.3	Hand-arm vibration (EN 13 059:2002)			< 2.5



Ast = Wa-x+l6+200 Ast = Working aisle width Wa = Turning radius a = Safety clearance (200 mm) I6 = Pallet length

	Characteristics			
1.1	Manufacturer			Cat Lift Trucks
1.2	Manufacturer's model designation			NPP20N3E
1.3	Power source			Battery
1.4	Operator type			Pedestrian
1.5	Load capacity	Q	(kg)	2000 / 700
1.6	Load centre distance	С	(mm)	600
1.8	Load wheel axle to fork face (forks lowered)	х	(mm)	890
1.9	Wheelbase	у	(mm)	1425
2.0	Weight			
2.1b	Truck weight without load, with maximum battery weight		kg	585
2.2	Axle loadings with nominal load & maximum battery weight, drive / load side		kg	435 / 150
2.3	Axle loadings without load & with maximum battery weight, drive / load side		kg	420 / 160
3.0	Wheels, Drive Train			
3.1	Tyres: PT = Power Thane, Vul = Vulkollan, P = Polyurethane, N = Nylon, R = Rubber drive / load side			Vul / Vul
3.2	Tyre dimensions, drive side		(mm)	230 x 70
3.3	Tyre dimensions, load side		(mm)	85 x 75
3.4	Castor wheel dimensions (diameter x width)		(mm)	100 x 40
3.5	Number of wheels, load / drive side (x = driven)			2 + 1 x / 4
3.6	Track width (centre of tyres), drive side	b10	(mm)	480
3.7	Track width (centre of tyres), load side	b11	(mm)	375
4.0	Dimensions			
4.4	Lift height	h3	(mm)	135 / 645
4.6	Initial lift	h5	(mm)	
4.8	Seat or stand height	h7	(mm)	
4.9	Height of tiller arm / steering console (min/max)	h14	(mm)	865 / 1420
4.15	Fork height, fully lowered	h13	(mm)	85
4.19	Overall length	1	(mm)	1780
4.20	Length to fork face	12	(mm)	630
4.21	Overall width	b1/b2	(mm)	720
4.22	Fork dimensions (thickness, width, length)	s/e/l	(mm)	59 / 184 / 1150
4.25	Outside width over forks (minimum / maximum)	b5	(mm)	570
4.32	Ground clearance at centre of wheelbase, (forks lowered)	m2	(mm)	30
4.33c	Working aisle width (Ast) with 1000 x 1200 mm pallets, load crosswise, platform up/down	Ast	(mm)	2365
4.34c	Working aisle width (Ast) with 800 x 1200 mm pallets, load lengthwise, platform up/down	Ast	(mm)	2275
4.35	Turning radius	Wa	(mm)	1560
5.0	Performance			
5.1	Travel speed, with / without load		km / h	6.0 / 6.0
5.2	Lifting speed, with / without load		m/s	0.11 / 0.14
5.3	Lowering speed, with / without load		m/s	0.13 / 0.12
5.7	Gradeability, with / without load		%	9.0 / 20.0
5.10	Service brakes (mechanical / hydraulic / electric / pneumatic)			Electric
6.0	Electric motors			
6.1	Drive motor capacity (60 min. short duty)		kW	1.0
6.2	Lift motor output at 15% duty factor		kW	1.2
6.3	Battery to DIN			
6.4	Battery voltage/capacity at 5-hour discharge		V / Ah	24 / 150
6.5	Battery weight		kg	151
8.0	Miscellaneous		-	
8.1	Type of drive control			Stepless
10.7	Level of noise at the ear level of the driver according to EN 12 053:2001 and EN ISO 4871 in work LpAZ		dB (A)	64
10.7.1	Level of noise at the ear level of the driver according to EN 12 053:2001 and EN ISO 4871, drive/lift/idle LpAZ		dB (A)	66/70
10.7.2				
10.7.3	Hand-arm vibration (EN 13 059:2002)			< 2.5





NPP20N3E: with lifting forks

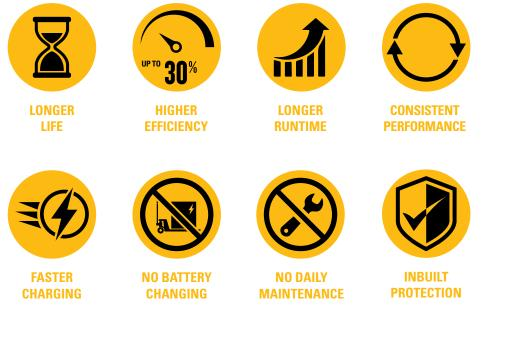
Ast = Wa-x+I6+200 Ast = Working aisle width Wa = Turning radius a = Safety clearance (200 mm) I6 = Pallet length

LI-ION BATTERIES

TIME TO SWITCH?

Lithium-ion (Li-ion) battery technology is available in the Cat® electric counterbalance and warehouse truck ranges. While lead-acid batteries remain a popular choice for our customers, and still have much to offer, they present various challenges which Li-ion can overcome.

Perhaps the most noticeable change when switching to Li-ion is the use of opportunity charging. Instead of exchanging batteries between shifts, you can simply plug into a fast charger during short breaks and keep the same battery going 24/7. This, together with other efficiency, environmental and safety benefits, makes Li-ion a very appealing alternative.





Cat Li-ion advantages over lead-acid

Li-ion is an investment which should be viewed against ongoing savings on energy, equipment, labour and downtime.

- Longer life 3 to 4 times lead-acid lifespan reduces overall battery investment
- Higher efficiency energy losses during charging and discharging are up to 30% lower, so electricity consumption is reduced
- Longer runtime thanks to more efficient battery performance and use of opportunity charges, which can be given at any time without damaging the battery or shortening its lifespan
- **Consistently high performance** with a more constant voltage curve maintains greater truck productivity, even toward the end of a shift
- Faster charging enables full charge in as little as 1 hour with the fastest chargers
- No battery changing fast opportunity charges 15 minutes for several hours of extra runtime enable continuous operation with just one battery and minimise the need to buy, store and maintain spares
- No daily maintenance the battery stays on board the truck for charging and there is no need for water top-ups or electrolyte checks
- No gas or acid spills avoids the space, equipment and running costs of a battery room and ventilation system
- Inbuilt protection intelligent battery management system (BMS) automatically prevents excessive discharge, charge, voltage and temperature, as well as virtually eliminating misuse

Batteries and chargers with different capacities are available. Your dealer will identify the best combination for your needs. You should also ask your dealer about optional 5-year warranties, subject to annual checkups, which give extra peace of mind.

info@catlifttruck.com | www.catlifttruck.com

WESC2219(06/22) © 2022 MLE B.V. (registration no. 33274459). All rights reserved. CAT, CATERPILLAR, LET'S DO THE WORK, their respective logos, "Caterpillar Corporate Yellow", the "Power Edge" and Cat "Modern Hex" trade dress as well as corporate and product identity used herein, are trademarks of Caterpillar and may not be used without nermission

NOTE: Performance specifications may vary depending on standard manufacturing tolerances, vehicle condition, types of tyres, floor or surface conditions, applications, or operating environment. Trucks may be shown with non-standard options. Specific performance requirements and locally available configurations should be discussed with your Cat lift trucks Dealer. Cat Lift Trucks follows a policy of continual product improvement. For this reason, some materials, options and specifications could change without notice.





WATCH

VIDEOS



OUR APP

